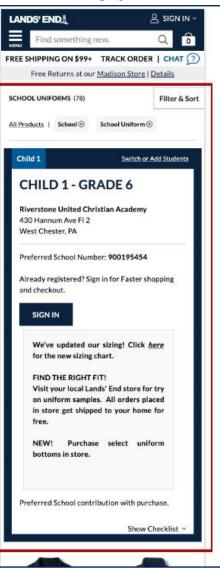
### Our goal:

- Modernize the user experience
- Help shoppers feel confident they are shopping for the right child, right school and the right list of products
- Remove navigation confusion & make buying uniforms
  EASIER
- 1. Removed site breadcrumb & replaced with "approved dress code items". This removes the accidental click back that used to take shoppers out of their uniform storefront
- 2. Redesigned top header banner. Now includes logo visibility, a link to all school information, link to edit or switch students
- 3. School shopping list prioritized. This is a helpful way to shop, if clicked it opens to a list of items needed for each student. Each item can be directly clicked to shop if desired.

#### New



#### Old





### **Shopping List:**

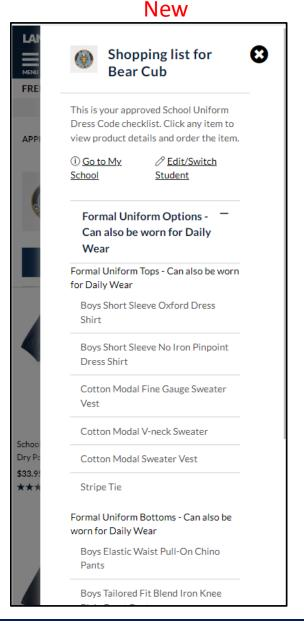
- 1. Updated the top of the list with the school's logo and child's name to reiterate who you're shopping for.
- 2. You can select the go to my school link or use the big "x" at the top right to return to your child's main dress code page.
- 3. You can edit or switch students this is a great place to update your child's grade for the year
- 4. All uniform options are listed below, click on any of them and it will take you directly to the item to purchase.

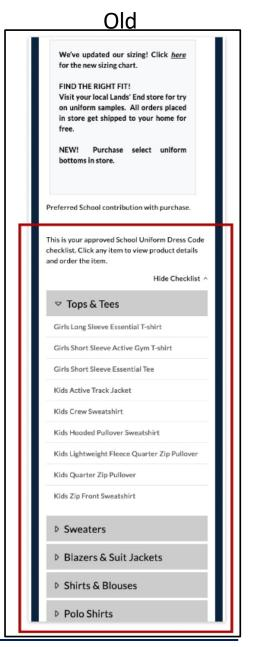















# When shopper selects an item to shop (product page):

- 1. The restyled banner displays at the top of the page to reinforce to the shopper they are in an approved item, and who they are shopping for.
- 2. Additionally, we added links that take you back to the school storefront to help with wayfinding





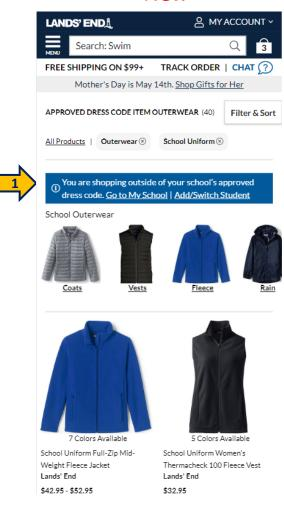




### When the shopper leaves their school storefront:

1. Restyled notice to the shopper that is supposed to help alert if they have left their approved uniform shopping assortment and provide links for them to easily find their way back to their approved shopping environment.

#### New



#### Old

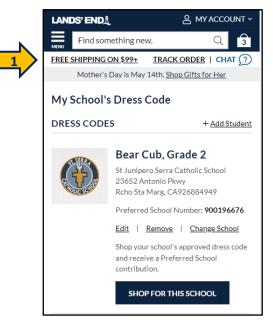




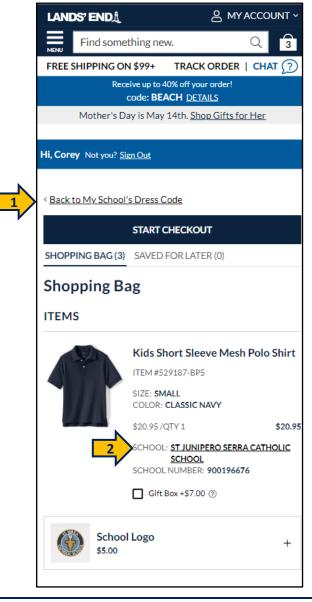
### **In Shopping Bag:**

- 1. Added a link to the top of the page that will link shopper back to the school selection page.
- 2. Added a links to take shopper back to their dress code for more shopping.

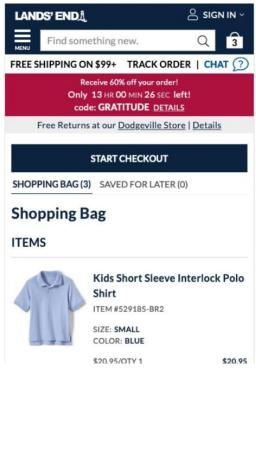
### This is where each link will take you:







New



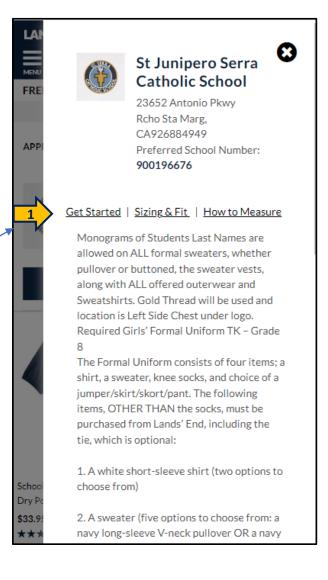


## Looking for more information?

- 1. During the restyle we condensed the school specific information into a link, that can be opened as needed and closed to allow for a more streamlined shopping experience.
- 2. In the School Info section, shoppers can find resources on finding the right fit, how to measure for Lands' End garments, step by step directions on how to shop and school specific rules and guidelines. This is the parent communications hub!



#### New



### Old

